


MADHUSUDAN LAW UNIVERSITY

USER GUIDE FOR STUDENT FORM FILL UP

Step 1: Access the Login Page


To begin, open your web browser and go to the Madhusudan Law University student login page by clicking on the following link: https://mlu.datatech.ind.in/LogIn.aspx and click to Student Login



Step 2: Enter Your Credentials

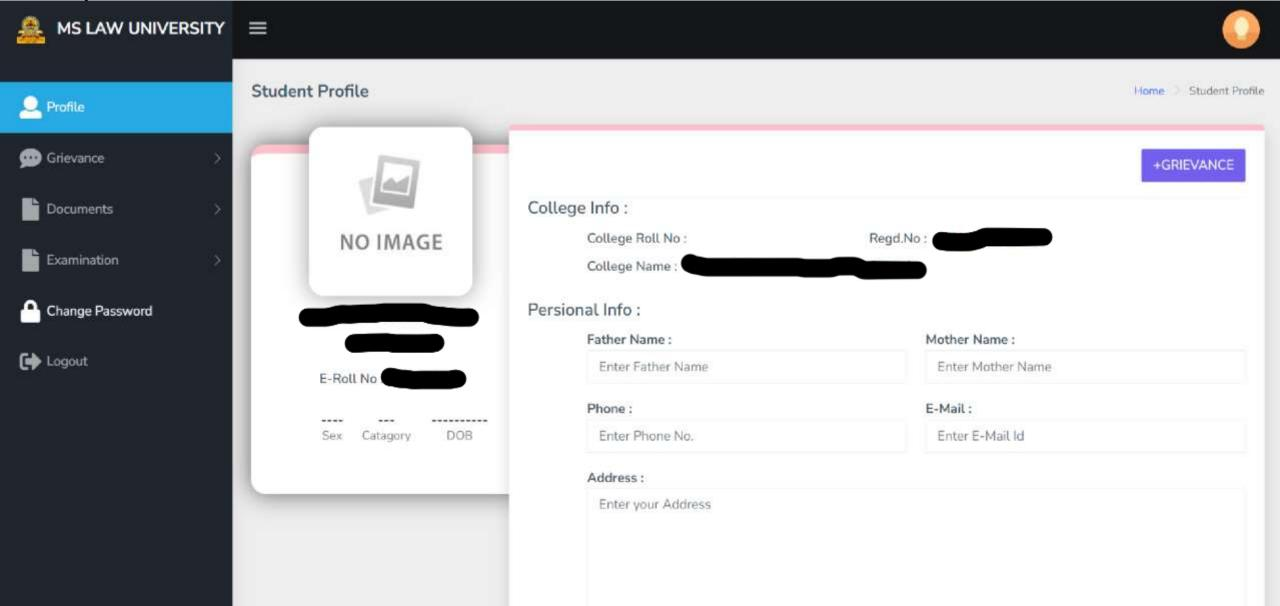
- Username: Enter your university-provided Exam Roll Number in the "Username" field. This is typically your student ID
- Password: Enter the password associated with your account. The default password is a combination of the first three capital letters of your name and the last three digits of your Exam Roll Number.

Example: If your name is **John Doe** and your Exam Roll Number is **123456**, your default password will be **JOH456**.



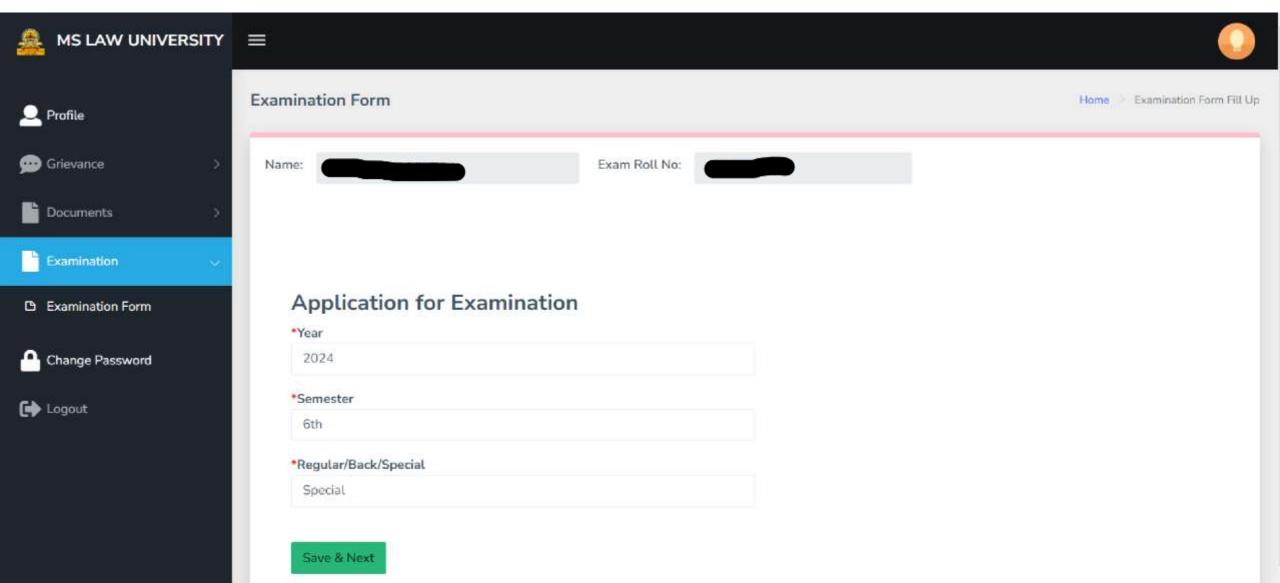
Step 3: Your Dashboard

After logging in, you will be directed to your Student Profile dashboard, where you can view and manage your academic information. For your security, please update your password immediately. Go to the Change Password section to set a new, secure password.



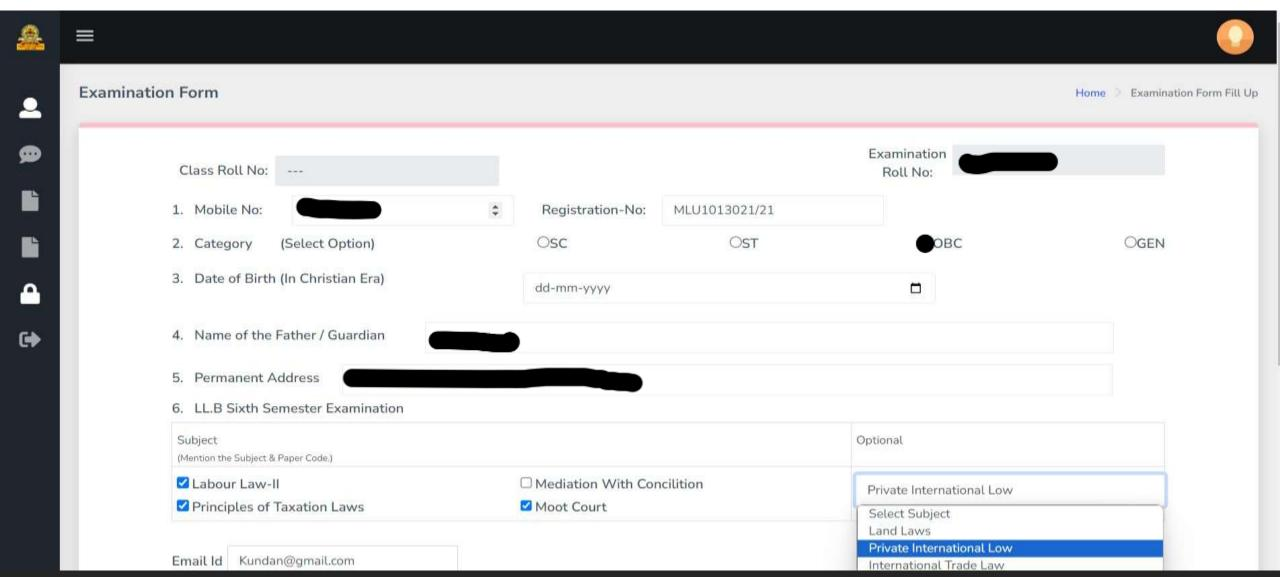
Step 4: Fill Your Examination Form

- **1.**Navigate to the Examination Section:
 - 1. From your dashboard, click on the "Examination" menu on the left-hand side.
 - 2. Under this section, select "Examination Form" to access the form-fill-up page.



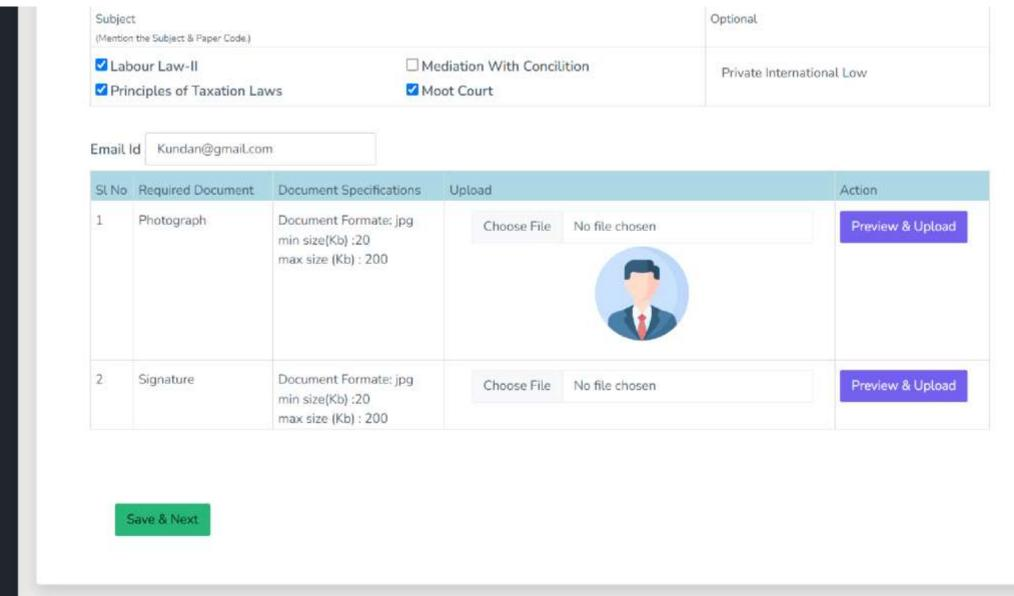
Step 5: Fill Your Examination Form

Please fill in your basic details accurately, including your mobile number, category, date of birth, your father's or guardian's name, and your permanent address. Make sure to select your subjects for the examination and provide a valid email ID for communication.



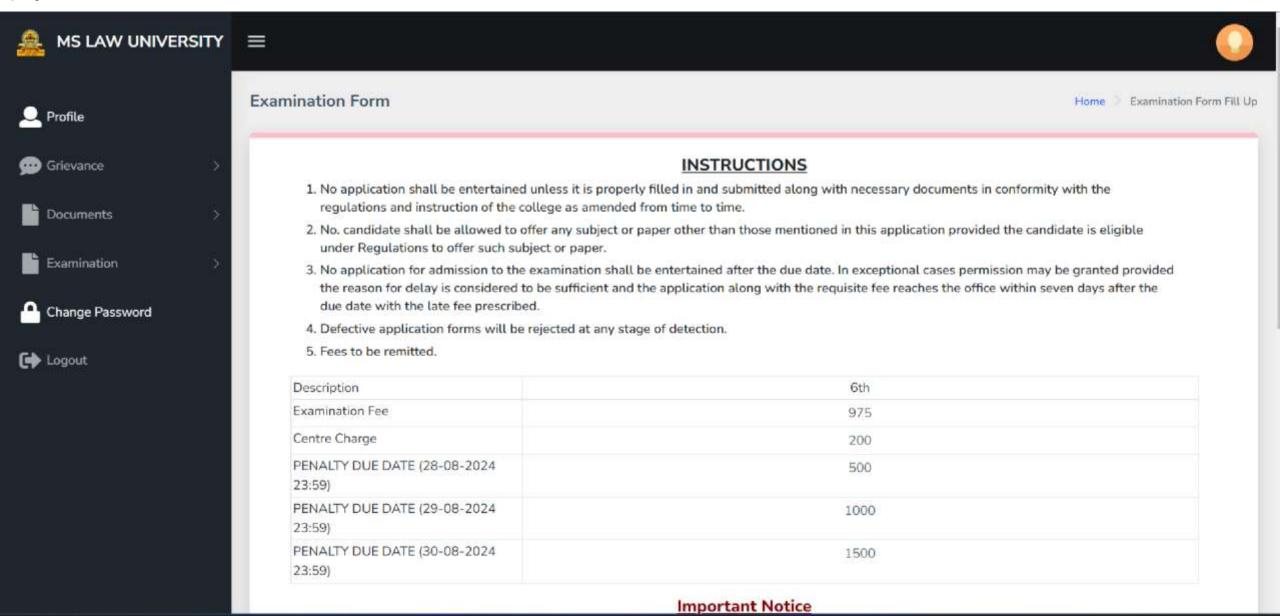
Step 5: Fill Your Examination Form

please upload your signature and a recent passport-sized photograph. Ensure that both files are clear and meet the required specifications for a smooth submission. (i) **Choose file and Click To Preview & Upload**



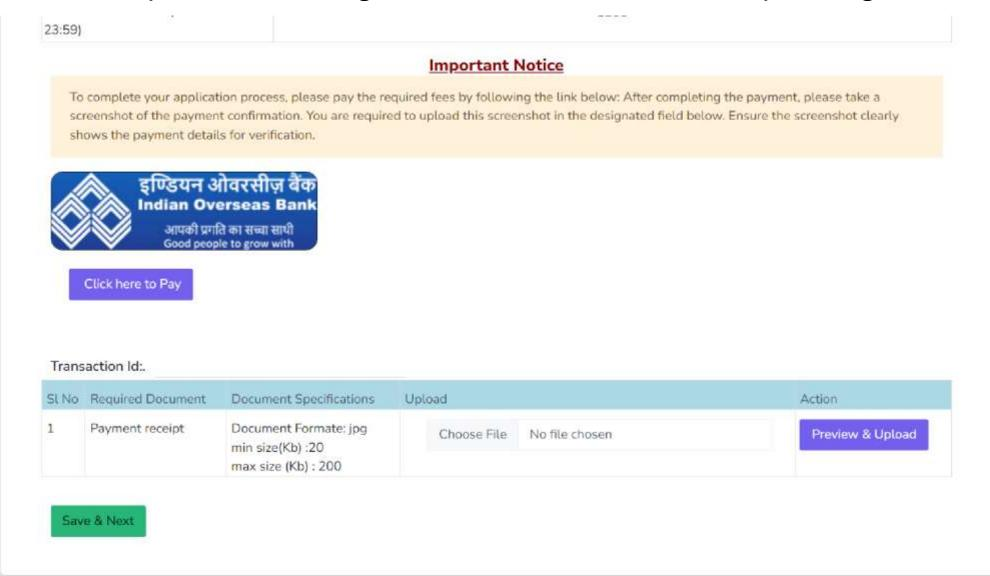
Step 6: Examination Fee Payment

After completing your form, proceed to pay the examination fee. Please review the fee details carefully before making the payment.



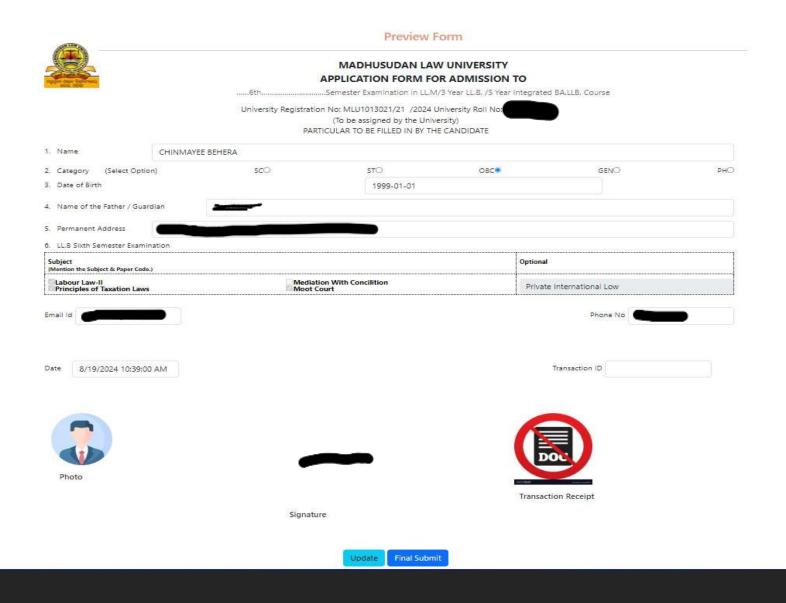
Step 7: Examination Fee Payment

Click the "Pay Now" button to proceed with the payment, and ensure the transaction is successful. After completing the payment, download the transaction receipt, return to the form, and upload the receipt by clicking the "Choose File" button. Finally, fill in the Transaction ID in the provided field, making sure all information is accurate before proceeding.



Step 8: Examination Fee Payment

review the information on your Examination form carefully. If everything looks correct and you are satisfied with the details, click the Final **Submit** button. If you need to make any changes, click the **Update** button to revise your form.





Madhusudan Law University । ମଧୁସୂଦନ ଆଇନ ବିଶ୍ୱବିଦ୍ୟାଳୟ State University, Established under The Odisha Universities Act ,1989

THANK YOU

